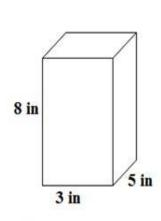
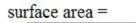
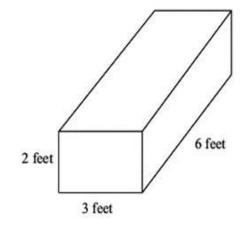
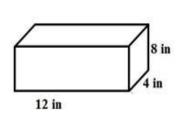
Find the surface area each rectangular prism.



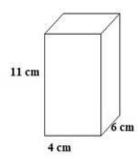




surface area =



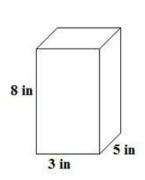
surface area =

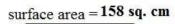


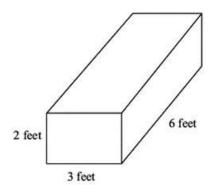
surface area =_____

Surface Area of Rectangular Prisms

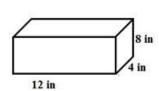
worksheet 4 answers



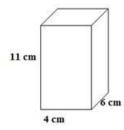




surface area = 72 sq. cm



surface area $= 352 \text{ sq} \cdot \text{cm}$



surface area = 268 sq. cm