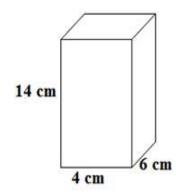
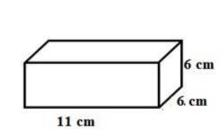
Find the surface area of each rectangular prism.



10 in 15 in

surface area =

surface area =



surface area =

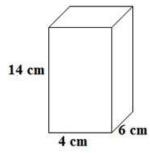
12 cm 6 cm

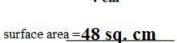
surface area =

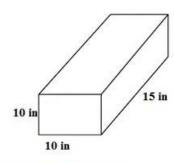
www.mathatube.com

Surface Area of Rectangular Prisms

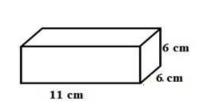
worksheet 6 answers



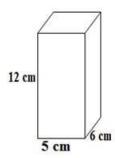




surface area = 70 sq. cm



surface area = 46 sq. cm



surface area = 46 sq. cm